WxDxH 48" x 30" x 31.9"* with 2.25" casters















Dimensions / Capacity Two-Section UF48B-LPD2 12 ft3 Interior Storage Capacity (CF) (AHAM) Overall Width x Depth (including 1" bumper) 48" x 31" 31.9" **Height** (including 2.25" casters) Drawer Opening Width x Height 19.5" x 23" 51.5" Depth with Door Fully Open (including 1" bumper) 51" Depth with Drawer Fully Open (including 1" bumper) 1 / 21.5" x 16" Adjustable shelves / Shelf Dimensions (W x D) 295 lbs. **Crated Weight** 52.5" x 34" x 35.5" Crated Length x Width x Height Two-Section UF48B-LPD2 **Electrical / Refrigeration Voltage** 115/60/1 **HACR Breaker** 15.0 Amps **Electrical Connection (NEMA)** 5-15P 🕦 **Voltage Range** 104-126 Ambient Temp. Range 45° to 100°F **Control Setpoint Range** -18° to 10°F **Amperage** 4 Energy Consumption (kWh/day) @ASHRAE 3.60 Heat Rejection (BTU/Hr.) @NSF 756 Approx. Nominal Compres. BTU/HR (HP) 1426(1/3+HP) Refrigerant / Charge Amount (oz) R290 (2.6 oz)

	0	pti	ons
(HS-5035, set of	4)		

<u></u> 4″	Casters	(HS-5035,	set of 4)
☐ 6"	Casters	(HS-5036,	set of 4)

Door locks	(factory	reque	st)
Foot pedal	kit (HS-5	555,	Lft hinge
Foot pedal	kit (HS-5	5556.	Rt hinge

Drawer Liner (HS-5738, upper)
Drawer Liner (HS-5739, lower)

Overshelves	(HS-5173	single)
Overshelves	(HS-5164	double

Drawer divider bar (HS-4007, vertical)
Drawer divider bar (HS-5432 horizontal) Addtl. Epoxy Shelves (HS-5059 1pk)

Addtl. Stainless Shelves (HS-5117 1pk) Stainless steel back panel (factory request)



hoshizakiamerica.com/support/warranty.





UF48B-LPD2 11/04/24 Item # 13723

Item #:	
Project:	
Qty:	
AIA#:	

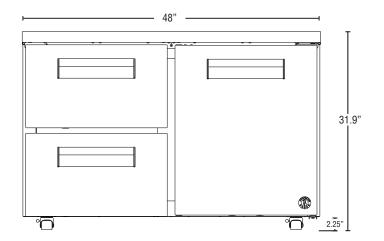
Features

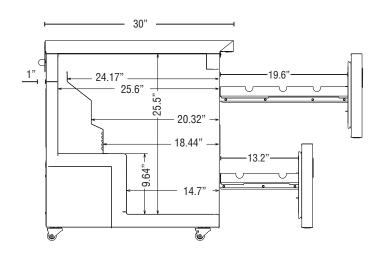
- Specifically designed to fit under an ADA compliant 34" work surface height counter
- Engineered to maintain NSF-7 temperatures in 100°F ambient
- Stainless steel exterior front, sides and top with stainless steel interior sides, back, and floor
- Environmentally friendly R290 hydrocarbon refrigerant
- Cabinet and drawers are insulated with 2" CFC free. foamed in place polyurethane
- Drawer slides are constructed of 16 gauge stainless steel with acetal rollers
- Drawer frames are formed of 14 gauge stainless steel and securely fastened in the cabinet
- Bottom drawers will accommodate (1) ½ size pan & (1) 1/3 size pan. Top drawer will accommodate (1) ½, (1) 1/3, (1) ¼, and (1) 1/6 size pans. Alternate pan orientation (top drawers only) provides (1) full size pan positioned front-to-back and (3) 1/9 size pans
- Top and bottom drawers allow for 6" deep pans
- Extruded aluminum flush mount drawer handle
- Magnetic drawer gasket is easily removable for cleaning
- Drawers have a 175 lb. dynamic load rating
- Exclusive "stepped" door design to protect door
- Spring assisted self-closing door with stay open feature
- Extruded aluminum flush mount door handle
- Field reversible door
- · One epoxy coated shelf per section is standard
- Anodized aluminum shelf supports adjustable in 1/2" increments
- Hot gas condensate removal
- E-coated evaporator coil
- Standard with 2.25" casters (two with brakes)
- 10 ft. cord and plug

Valid in United States, Canada, Puerto Rico and U.S. Territories. *Please visit If GFCI is required, a GFCI breaker MUST be used in lieu of GFCI receptacle Hoshizaki reserves the right to change specifications without notice.

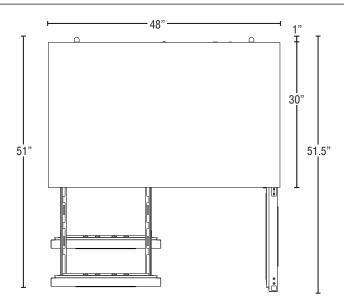


FRONT VIEW SIDE VIEW





PLAN VIEW



Cabinet Construction

The exterior cabinet top, front, and sides, are constructed of high quality stainless steel. The exterior back and bottom are constructed of coated steel. The cabinet interior features stainless steel back, sides, and floor with an ABS top. One heavy duty epoxy coated shelf per section is standard. Mounted on anodized aluminum pilasters the shelves are adjustable in ½" increments. Cabinet walls are insulated with 2" CFC free, foamed in place polyurethane. 2.25" polyolefin, stem casters (two with brakes) are standard.

Drawer Construction

Drawer fronts are constructed of high grade stainless steel inside and out and drawers are insulated with 2" free foamed in place polyurethane. Drawer frames are formed of 14 gauge stainless steel and securely fastened in the cabinet. The drawer slides are 16 gauge stainless steel with acetal rollers to prevent metal to metal contact between the drawer slides and reduce wear. The drawer slides have a dynamic load capacity of 175 lbs. and have been life tested (fully loaded) three hundred thousand openings and closings without showing significant wear. The flush mount handles are constructed of extruded aluminum. Snap-in magnetic drawer gaskets are durable and easily removed for cleaning. Bottom drawer will accommodate (1) 1/2 size pan & (1) 1/3 size pan. Top drawer will also accommodate (1) 1/2, (1) 1/3, (1) 1/4, and (1) 1/6 size pans - HS-5432 is required for this configuration. Alternate pan orientation on top drawer only will accommodate (1) full size pan front-to-back and (3) 1/9 size pans. The top and bottom drawers will accommodate 6" deep pans.

Door Construction

Doors are constructed of high grade stainless steel exterior with an ABS interior liner and are insulated with 2" CFC free, foamed in place polyurethane. Hoshizaki's exclusive "stepped" design protects the gasket while product is removed from the cabinet. Doors are provided with a one piece, extruded aluminum, flush mount handle. Spring assisted self-closing doors are equipped with a stay open feature past 90 degrees. Snap-in magnetic door gaskets are durable and easily removed for cleaning. Field reversible door hinging is standard.

Refrigeration System

The high efficiency refrigeration system is self-contained with an E-coated evaporator for extended life. Condensate removal is accomplished with an energy efficient non-electric evaporation system. A capillary tube controls the flow of environmentally friendly R290 refrigerant through the evaporator. Refrigeration system utilizes an "off cycle" defrost to eliminate any ice on the evaporator coil. 115 volt units are equipped with a ten foot cord and plug (20.0 amps or less).