

W x D x H 36" x 30" x 40"\* \*with 6" casters

CRMR36-W 🛨







Printed in the U.S.A.











**One Section** 

Dimensions / Capacity	CRMR36-W
Interior Storage Capacity (CF)	9.9 ft³
Interior Storage Capacity (CF) (AHAM)	8.7 ft <sup>3</sup>
Overall Width x Depth (including 1" bumper)	36" x 31"
Height (including 6" casters)	40"
Door Opening Width x Height	25.5" x 22.9"
Depth with Door Open at 90° (including 1" bumper)	57.5"
Adjustable Shelves	1
<b>Shelf Dimensions</b> (W x D)	31" x 16"
Crated Weight	187 lbs.
Crated Width x Depth x Height	40.5" x 34" x 40.5"

Electrical / Refrigeration	One Section CRMR36-W
Voltage	115/60/1
HACR Breaker	15.0 Amps
Electrical Connection (NEMA)	5-15P 🚹
Voltage Range	104-126
Ambient Temp. Range	45° to 100°F
Control Setpoint Range	32° to 52°F
Amperage	2.9
Energy Consumption (kWh/day) @ASHRAE	.81
Heat Rejection (BTU/Hr.) @NSF	242.3
Approx. Nominal Compres. BTU/HR (HP)	1029(1/6HP)
Refrigerant / Charge Amount (oz)	R-134a (5.6 oz)

Uptions		
☐ 2.25" Casters ☐ 4" Casters ☐ Cylinder locks (-01 factors	☐ Additional epoxy shelves☐ Overshelves	

\* 3 Year - parts and Labor on entire machine.
5 Year - Parts on Compressor
Valid in United States, Canada, Puerto Rico and U.S. Territories. Contact factory for warranty in other countries.

Item #:	
Project:	
Qty:	
AIA#:	

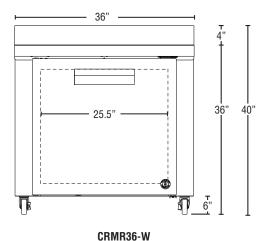
# **Features**

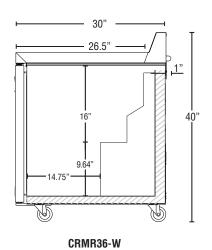
- Engineered to maintain NSF-7 temperatures in 100°F ambient. (Certified to NSF-7 temperatures in 86°F ambient.)
- Stainless steel exterior front, sides, and top with stainless steel interior sides, back, and floor
- ► Front breathing air flow design
- Cabinet and doors are insulated with 2" CFC free, foamed in place polyurethane
- · Exclusive "stepped" door design to protect door gasket
- Spring assisted self-closing doors with stay open feature
- Extruded aluminum flush mount door handle
- Field reversible doors
- Magnetic door gasket is easily removable for cleaning
- Enamel coated evaporator coil
- One epoxy coated shelf per section is standard
- Anodized aluminum shelf supports adjustable in 1/2" increments
- Standard with 4" casters (two with brakes)
- · Three year parts and labor warranty
- · Five year compressor warranty
- 8 ft. cord and plug

Hoshizaki reserves the right to change specifications without notice.

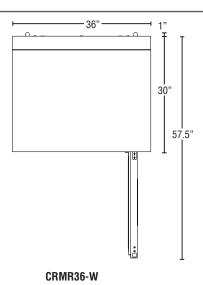


FRONT VIEW SIDE VIEW





#### **PLAN VIEW**



### **Cabinet Construction**

The exterior cabinet top, front, and sides, are constructed of high quality stainless steel. The exterior back and bottom are constructed of coated steel. The cabinet interior features stainless steel back, sides, and floor with an ABS top. One heavy duty epoxy coated shelf per section is standard. Mounted on anodized aluminum pilasters the shelves are adjustable in ½" increments. Cabinet walls and doors are insulated with 2" of environmentally friendly, CFC free, foamed in place polyurethane.
6" polyolefin, stem casters (two with brakes) are standard.

## **Door Construction**

Doors are constructed of high grade stainless steel exterior with an ABS interior liner. Hoshizaki's exclusive "stepped" design protects the gasket while product is removed from the cabinet. Doors are provided with a one piece, extruded aluminum, flush mount handle. Spring assisted self-closing doors are equipped with a stay open feature past 90 degrees. Snap-in magnetic door gaskets are durable and easily removed for cleaning. Field reversible door hinging is standard and does not require a kit.

### **Refrigeration System**

The high efficiency refrigeration system is self-contained with an enamel coated evaporator for extended life. Condensate removal is accomplished with an energy efficient non-electric evaporation system. A capillary tube controls the flow of environmentally friendly R-134a refrigerant through the evaporator. Refrigeration system utilizes an "off cycle" defrost to eliminate any ice on the evaporator coil. 115 volt units are equipped with an eight foot cord and plug (20.0 amps or less).

Printed in the U.S.A.